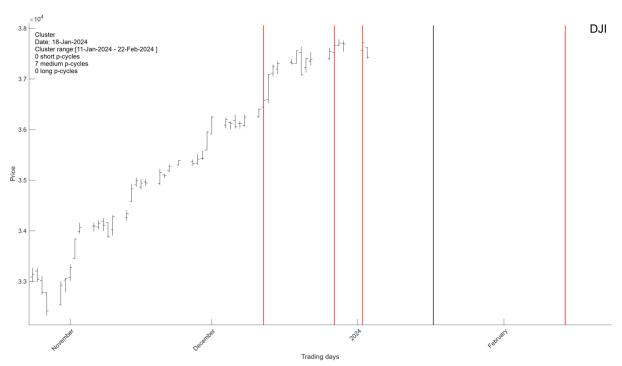
Report on DJI short-term analysis

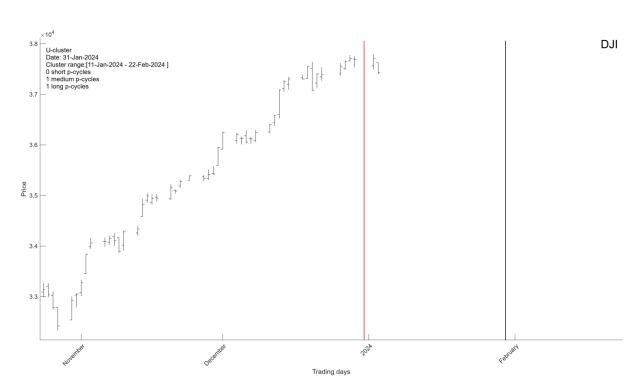
Analysis date: Jan-08-2024

I. Time clusters

I.0. Long-term clusters

I.0.1.A medium Cluster arriving on Jan-18-2024, respectively and a short U-Cluster arriving on Jan-31-2024.





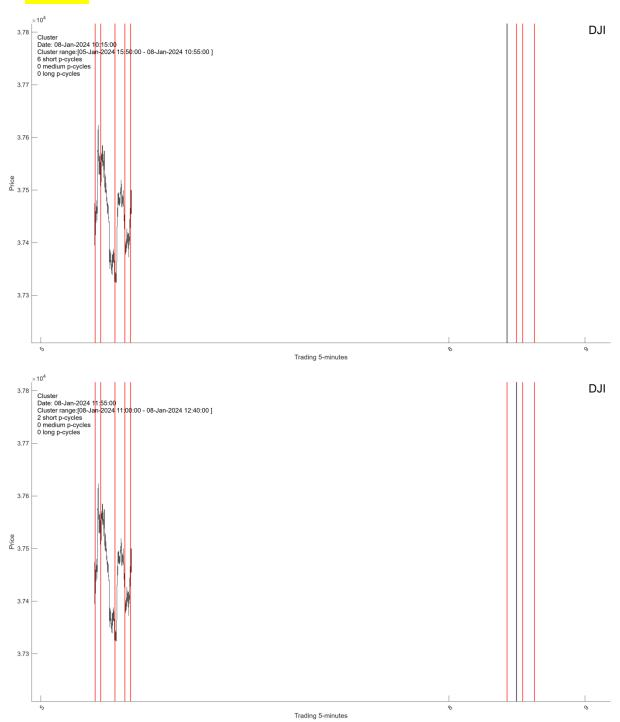
I.O.2. There is a 57-dayup cycle composite arriving on Jan-26-2024 and a 68-day downcycle composite arriving on Feb-06-2024.

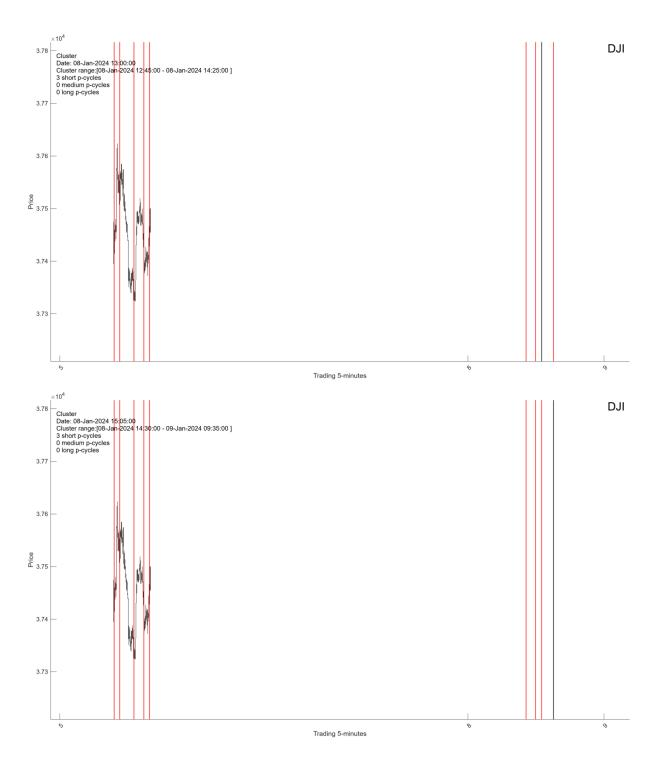


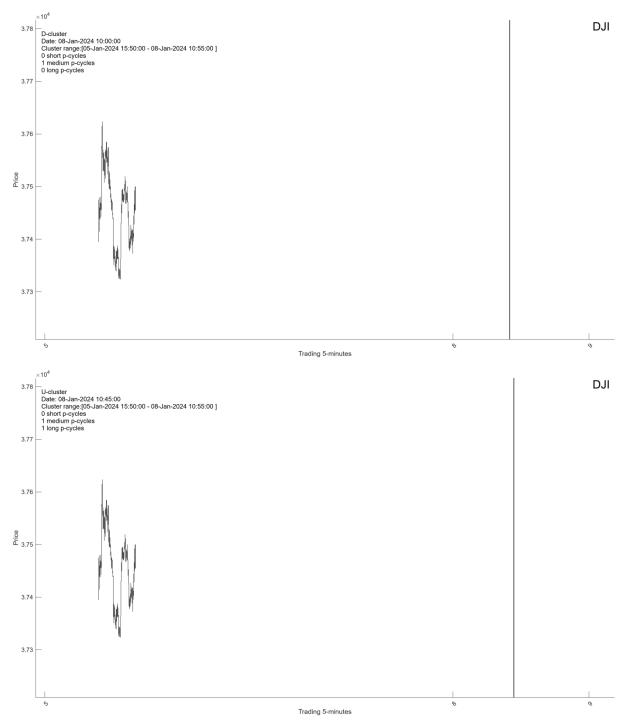


I.1. Short-term clusters

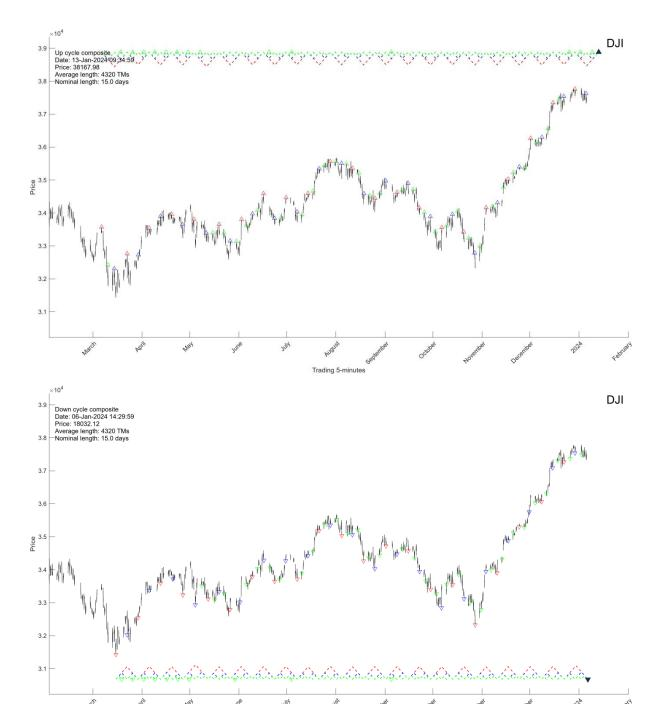
I.1.1. There are fourintraday Clustersarriving on Jan-08-2024 at 10:15AM, 11:55AM, 13:00PM, 15:05PM, respectively. A U-cluster is arriving at 10:45AM. A D-cluster is arriving at 10:00AM.







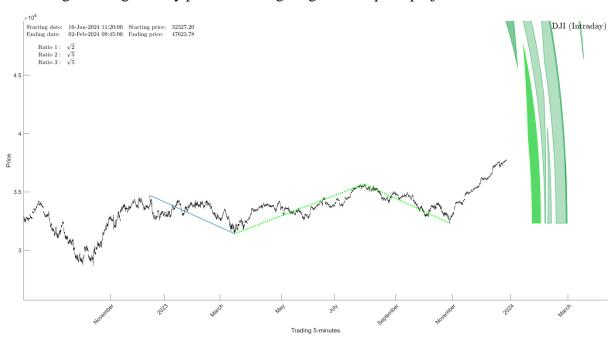
I.1.2. A 15-day up and down cycle composites are expected to arrive on **Jan-13-2024 at 9:35AM** and **Jan-06-2023 at 14:30PM**, respectively.



Trading 5-minutes

II. Price projection

II.1. Longer-term geometry provides a long range for the price projection.



II.2. The next intersection point has price component of 38144 and time component of Feb-16-2024 at 15:55 PM.



Report Summary

PLEASE SUBSCRIBE TO VIEW

III. Analytical conclusion

PLEASE SUBSCRIBE TO VIEW

IV. Trading recommendation

PLEASE SUBSCRIBE TO VIEW